## Crafter 35 Van

## Model Year 2025 Specifications





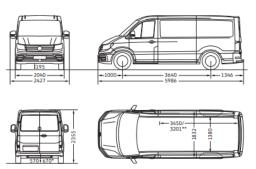


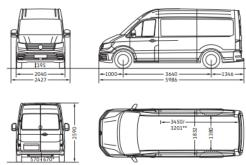
| Price  |        | Crafter 35<br>103kW MWB | Crafter 35<br>103kW LWB | Crafter 35<br>130kW MWB | Crafter 35<br>130kW LWB |
|--|--------|-------------------------|-------------------------|-------------------------|-------------------------|
| Maximum Retail Price* - 8 Speed Automatic (Model Code)         |        | \$99,500 (SYBB4B)       | \$104,500 (SYCB4B)      | \$104,500 (SYBB8B)      | \$109,500 (SYCB8B)      |
| Maximum Retail Price* - 8 Speed Automatic 4MOTION (Model Code) |        | -                       | -                       | \$112,500 (SYBB8Z)      | \$117,500 (SYCB8Z)      |
| Manual Transmission (Indent Order Only)                        |        | -\$4,000                | -\$4,000                | -\$4,000                | -\$4,000                |
| Extra Long Wheelbase   | SYD*** |                         | \$3,500                 | -                       | \$3,500                 |

\*Maximum Retail Price (MRP) includes 15% GST and does not include on-road costs. Fuel consumption tested in accordance with EC directive EEC 715/2007. Consumption is measured on European specification cars. The official fuel consumption, emissions, and EV range figures determined by the WLTP or NEDC test should be used as a guide only, or for vehicle to vehicle comparison. Actual results may vary due to factors such as driving or environmental conditions. Image shows international specification, local specification may vary. Specifications are as planned December 2024 for Model Year 2025 and subject to change without notice or obligation.



| Technical Data  | Crafter 35<br>103kW MWB | Crafter 35<br>103kW LWB | Crafter 35<br>130kW MWB | Crafter 35<br>130kW LWB |
|---|-------------------------|-------------------------|-------------------------|-------------------------|
| Engine Type   | 4-Cylinder Turbo        | 4-Cylinder Turbo        | 4-Cylinder Twin Turbo   | 4-Cylinder Twin Turbo   |
| Fuel Type   | Diesel                  | Diesel                  | Diesel                  | Diesel                  |
| Cubic Capacity (cc)   | 1,968                   | 1,968                   | 1,968                   | 1,968                   |
| Maximum Power (kW) @ rpm  | 103 @ 3,500             | 103 @ 3,500             | 130 @ 3,600             | 130 @ 3,600             |
| Maximum Torque (Nm) @ rpm   | 340 @ 1,500 - 2,250     | 340 @ 1,500 - 2,250     | 410 @ 1,500 - 2,000     | 410 @ 1,500 - 2,000     |
| Drivetrain  | Front Wheel Drive       | Front Wheel Drive       | Front Wheel Drive       | Front Wheel Drive       |
| Gross Vehicle Mass (kg)   | 3,500                   | 3,500                   | 3,500                   | 3,500                   |
| Tare weight (kg), based on Standard Equipment   | 2,270                   | 2,330                   | 2,495                   | 2,495                   |
| Payload, based on Standard Equipment  | 1,230                   | 1,170                   | 1,005                   | 1,005                   |
| Axle load limit, Front / Rear (kg)  | 1,800 / 2,100           | 1,800 / 2,100           | 1,800 / 2,100           | 1,800 / 2,100           |
| Trailer load limit 12% gradient. Braked / Unbraked (kg), based on Standard<br>Equipment                           | 3,000 / 750             | 3,000 / 750             | 3,000 / 750             | 3,000 / 750             |
| Trailer down ball force (kg)  | 120                     | 120                     | 120                     | 120                     |
| Roof load limit (kg)   (Low roof limt 300kg)  | 150                     | 150                     | 150                     | 150                     |
| Gross Train Weight 12% gradient (kg)  | 6,000                   | 6,000                   | 6,000                   | 6,000                   |
| Fuel Tank Capacity (L, approx.)   | 75                      | 75                      | 75                      | 75                      |
| Emission Standard   | EU6                     | EU6                     | EU6                     | EU6                     |
| Combined Fuel Consumption, L/100km. WLTP-3P   | 9.3                     | 8.8                     | 9.0                     | 9.0                     |
| Combined CO <sub>2</sub> g/km. NEDC (WLTP-3P Converted)   | 245                     | 232                     | 236                     | 236                     |
| Start/stop system with regenerative braking   | •                       | •                       | •                       | •                       |
| 5-Year / 250,000 km (whichever occurs first) mechanical warranty, 5-Year Volkswagen Roadside Assistance           | •                       | •                       | •                       | •                       |
| 12-Year Anti-Corrosion Warranty   | •                       | •                       | •                       | •                       |
| Up to 30,000km or every two years (whichever occurs first) oil service intervals                                  | •                       | •                       | •                       | •                       |
| Volkswagen Service Plan - Scheduled Servicing for 4 Years / 60,000km (whichever occurs first). (4MOTION Variants) | \$1,595                 | \$1,595                 | \$1,595 (\$1,845)       | \$1,595 (\$1,845)       |
| Volkswagen Service Plan - Scheduled Servicing for 6 Years / 90,000km (whichever occurs first). (4MOTION Variants) | \$2,745                 | \$2,745                 | \$2,745 (\$3,245)       | \$2,745 (\$3,245)       |



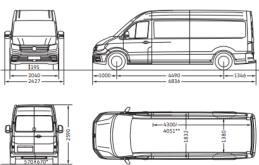


\*This value applies for 4MOTION all-wheel drive.

\*\*Load compartment length, max. (at floor level)/load compartment length, min.

| load compartment, height (mm), with front-wheel drive/4MOTION all-wheel drive | 1,726/1,626   | load compartment, height (mm), with front-wheel drive/4MOTION all-wheel drive | 1,961/1,861   |
|---|---------------|---|---------------|
| load compartment, volume (m³), with front-wheel drive/4MOTION all-wheel drive | 9.9/9.3       | load compartment, volume (m³), with front-wheel drive/4MOTION all-wheel drive | 11.3/10.7     |
| lateral sliding door, width x height (mm):                                    |               | lateral sliding door, width x height (mm):                                    |               |
| - with front-wheel drive  | 1,311 x 1,587 | - with front-wheel drive  | 1,311 x 1,822 |
| - with 4MOTION all-wheel drive  | 1,311 x 1,487 | - with 4MOTION all-wheel drive  | 1,311 x 1,722 |
| rear wing doors, width x height (mm):   |               | rear wing doors, width x height (mm):   |               |
| - with front-wheel drive  | 1,552 x 1,605 | - with front-wheel drive  | 1,552 x 1,840 |
| - with 4MOTION all-wheel drive  | 1,552 x 1,505 | - with 4MOTION all-wheel drive  | 1,552 x 1,740 |

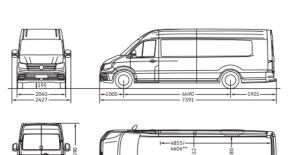
Crafter 35 LWB High Roof



Crafter 35 LWB Super- High Roof

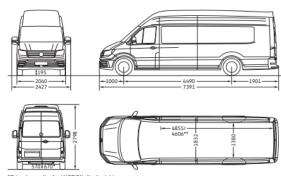
| load compartment, height (mm),                                  |                   | load compartment, height (mm),                 |               |
|---|-------------------|--|---------------|
| with front-wheel drive/4MOTION all-wheel drive/rear-wheel drive | 1,961/1,861/1,861 | with front-wheel drive/4MOTION all-wheel drive | 2,189/2,089   |
| load compartment, volume (m³),                                  |                   | load compartment, volume (m³),                 |               |
| with front-wheel drive/4MOTION all-wheel drive/rear-wheel drive | 14.4/13.6/13.6    | with front-wheel drive/4MOTION all-wheel drive | 16.1/15.3     |
| lateral sliding door, width x height (mm):                      |                   | lateral sliding door, width x height (mm):     |               |
| - with front-wheel drive  | 1,311 x 1,822     | - with front-wheel drive                       | 1,311 x 1,822 |
| - with 4MOTION all-wheel drive and rear-wheel drive             | 1,311 x 1,722     | - with 4MOTION all-wheel drive                 | 1,311 x 1,722 |
| rear wing doors, width x height (mm):                           |                   | rear wing doors, width x height (mm):          |               |
| - with front-wheel drive  | 1,552 x 1,840     | - with front-wheel drive                       | 1,552 x 1,840 |
| - with 4MOTION all-wheel drive and rear-wheel drive             | 1,552 x 1,740     | - with 4MOTION all-wheel drive                 | 1,552 x 1,740 |

Crafter 35 ELWB High Roof



| 570 670   | ,             |
|---|---------------|
| *This value applies for AMOTION all-wheel drive.  *Load compartment length, max. (at floor level)/load compartment length, min. |               |
| load compartment, height (mm), with front-wheel drive/4MOTION all-wheel drive   | 1,961/1,861   |
| load compartment, volume (m³), with front-wheel drive/4MOTION all-wheel drive   | 16.4/15.5     |
| lateral sliding door, width x height (mm):  |               |
| - with front-wheel drive  | 1,311 x 1,822 |
| - with 4MOTION all-wheel drive  | 1,311 x 1,722 |
| rear wing doors, width x height (mm):   |               |
| - with front-wheel drive  | 1,552 x 1,840 |
| - with 4MOTION all-wheel drive  | 1,552 x 1,740 |

Crafter 35 ELWB Super- High Roof



| load compartment, height (mm), with front-wheel drive/4MOTION all-wheel drive | 2,196/2,096   |
|---|---------------|
| load compartment, volume (m³), with front-wheel drive/4MOTION all-wheel drive | 18.4/17.5     |
| lateral sliding door, width x height (mm):                                    |               |
| - with front-wheel drive  | 1,311 x 1,822 |
| - with 4MOTION all-wheel drive  | 1,311 x 1,722 |
| rear wing doors, width x height (mm):   |               |
| - with front-wheel drive  | 1,552 x 1,840 |
| - with 4MOTION all-wheel drive  | 1,552 x 1,740 |



| Safety and Security   |     | Crafter 35<br>103kW MWB | Crafter 35<br>103kW LWB | Crafter 35<br>130kW MWB | Crafter 35<br>130kW LWB |
|---|-----|-------------------------|-------------------------|-------------------------|-------------------------|
| Driver and front passenger airbag with front passenger airbag deactivation  | 4UF | •                       | •                       | •                       | •                       |
| Side and Curtain Airbag for driver and front passenger (Note: Not Available with Super High Roof)   | 4X3 | \$2,200                 | \$2,200                 | \$2,200                 | \$2,200                 |
| Electronic Cruise Control System  | 8T2 | •                       | •                       | •                       | •                       |
| Advanced Assist Package - inc. Adaptive Cruise Control w. stop and go,<br>Travel assist semi-automated driving assistance w. lane keeping | PVH | \$2,500                 | \$2,500                 | \$2,500                 | \$2,500                 |
| Electronic Stability Control and anti-lock brake system   | 1AS | •                       | •                       | •                       | •                       |
| Park Distance Control in front and rear   | 7X2 | •                       | •                       | •                       | •                       |
| Park Assist with Park distance control in front and rear with active side protection  | PVF | \$950                   | \$950                   | \$950                   | \$950                   |
| Hill Start Assist   | UG1 | •                       | •                       | •                       | •                       |
| Hill Start Assist & Hill Descent Control (4MOTION variants only)  | UG5 | -                       | -                       | \$200                   | \$200                   |
| Cross Wind Assist   | KJ1 | •                       | •                       | •                       | •                       |
| Rear view camera system   | KA2 | •                       | •                       | •                       | •                       |
| 3-point automatic seat belts, height-adjustable with electric seat-belt tensioners in front   | 3QN | •                       | •                       | •                       | •                       |
| Forward collision warning with warning and braking reaction to vehicles, pedestrians and cyclists   | 8J3 | •                       | •                       | •                       | •                       |
| Warning buzzer and light for driver seat belt not fastened  | 9P3 | •                       | •                       | •                       | •                       |
| Advanced Driver Attention & Drowsiness Monitor  | EM2 | •                       | •                       | •                       | •                       |
| Extended Assist. package w/ lane change system Side Assist, Blind Spot<br>Monitor on both sides   | PVE | •                       | •                       | •                       | •                       |
| Lane keeping system Lane Assist   | 611 | •                       | •                       | •                       | •                       |
| Central locking system Keyless Go without SAFELOCK  | 417 | •                       | •                       | •                       | •                       |
| Electronic vehicle immobilisation device (transponder)  | 7AA | •                       | •                       | •                       | •                       |
| Tire pressure monitor   | 7K3 | •                       | •                       | •                       | •                       |



| Exterior   |           | Crafter 35<br>103kW MWB | Crafter 35<br>103kW LWB | Crafter 35<br>130kW MWB | Crafter 35<br>130kW LWB |
|--|-----------|-------------------------|-------------------------|-------------------------|-------------------------|
| Normal Roof  | 3R0       | -\$2,200                | -                       | -\$2,200                | -                       |
| High Roof  | 3R2       | •                       | •                       | •                       | •                       |
| Super High Roof (In White only)  | ZD3       | -                       | \$5,000                 | -                       | \$5,000                 |
| Gross Vehicle Mass increase to 3,880kg   | 1UV       | -                       | -                       | \$5,000                 | \$5,000                 |
| Gross Vehicle Mass increase to 4,000kg   | 1UD       | -                       | -                       | -                       | \$6,000                 |
| Standard suspension system and shock absorption.   | 1BA       | •                       | •                       | •                       | •                       |
| Heavy-duty suspension system and shock absorption, heavy-duty stabilizers  | 2MG       | \$750                   | \$750                   | \$750                   | \$750                   |
| Grey Bumper in front with painted trim panel in body colour, radiator grille unpainted with chrome moulding  | 2JB & 6KA | •                       | •                       | •                       | •                       |
| Halogen twin lamps   | 8ID       | •                       | •                       | •                       | •                       |
| LED Headlights & Daytime Running Lights  | 8IT       | \$2,400                 | \$2,400                 | \$2,400                 | \$2,400                 |
| Front fog lights with cornering function   | 8WH       | \$600                   | \$600                   | \$600                   | \$600                   |
| Heat-insulating windshield made of laminated glass   | 4GF       | •                       | •                       | •                       | •                       |
| Heated Rear Windows  | 4HH       | •                       | •                       | •                       | •                       |
| Windshield wiper intermittent control with light and rain sensor and separate daytime running lights with automatic headlamp activations.  | ZA3       | •                       | •                       | •                       | •                       |
| Window Package   | ZFP       | \$2,000                 | \$2,000                 | \$2,000                 | \$2,000                 |
| Exterior mirrors, power-adjustable, heated and electric folding  | 6XP       | •                       | •                       | •                       | •                       |
| Sliding door, left and right   | 5Q2 & 5R2 | •                       | •                       | •                       | •                       |
| Mud Flaps in Front & Rear  | 6N2       | •                       | •                       | •                       | •                       |
| Side marker lamps  | 8F1       | •                       | •                       | •                       | •                       |
| Rear wing doors with windows aperture  | ZHF       | •                       | •                       | •                       | •                       |
| Hinges for rear wing doors with increased opening angle (max. 270°)  | 5V4       | •                       | •                       | •                       | •                       |
| Mechanical Differential Lock in Rear (4MOTION variants only) forces option IS2 - Central Control Module MRP \$1200   | 1Y4       | -                       | -                       | \$1,500                 | \$1,500                 |
| Trailer hitch preparation (incl. trailer stabilisation) with wiring harness, outlet, and electronic control unit. (Note: Not Available on ELWB with GVM upgrade to Crafter 38 or 40) | 1D7       | •                       | •                       | •                       | •                       |



| Interior  |           | Crafter 35<br>103kW MWB | Crafter 35<br>103kW LWB | Crafter 35<br>130kW MWB | Crafter 35<br>130kW LWB |
|---|-----------|-------------------------|-------------------------|-------------------------|-------------------------|
| 2 remote control folding keys   | 8QJ       | •                       | •                       | •                       | •                       |
| Dimming breakaway interior rear-view mirror   | 4L2       | •                       | •                       | •                       | •                       |
| Leather-wrapped multi-function steering wheel with tiptronic  | 2FE       | •                       | •                       | •                       | •                       |
| Digital Cockpit Pro   | 7J2       | •                       | •                       | •                       | •                       |
| Air-Conditioning with 2nd Evaporator & 2nd Heater Core  | 6AD       | \$3,500                 | \$3,500                 | \$3,500                 | \$3,500                 |
| Acoustic warning when reverse gear is engaged, de-activatable   | IL2       | \$600                   | \$600                   | \$600                   | \$600                   |
| Interior sound insulation measures, PLUS  | 3W3       | •                       | •                       | -                       | -                       |
| Interior sound insulation measures, Premium   | 3W6       | -                       | -                       | •                       | •                       |
| Two 12V outlets in the cab (in the dashboard)   | EU1       | •                       | •                       | •                       | •                       |
| Two 12V outlets in cab/load compartment (one at the C- and 1 at the D-pillar)   | 7B3       | \$150                   | \$150                   | \$150                   | \$150                   |
| Storage compartment over cab  | QE4       | •                       | •                       | •                       | •                       |
| Storage compartment over cab, accessible from load compartment (only available with 3R2 - High Roof)  | 7N4       | \$360                   | \$360                   | \$360                   | \$360                   |
| Interior Roof Lining for passenger compartment (forces dual sliding doors)  | 5CE       | \$1,600                 | \$1,600                 | \$1,600                 | \$1,600                 |
| Rubber floor covering in cab  | 5AC       | •                       | •                       | •                       | •                       |
| Cargo area partition with fixed window  | 3CG       | •                       | •                       | •                       | •                       |
| Cargo area partition – removal of partition (Forces: Child safety lock in load compartment, Without grab handle on B-pillar in load/passenger compartment)        | ZT0       | NCO                     | NCO                     | NCO                     | NCO                     |
| Without floor covering in passenger/load compartment, with covering for locking mechanism on tailgate/rear wing doors   | 5BA       | •                       | •                       | •                       | •                       |
| Wooden floor covering in load compartment, with loading edge  | 5BD       | \$1,500                 | \$1,500                 | \$1,500                 | \$1,500                 |
| Rear side trim panel in passenger/load compartment made of medium-<br>height plastic twin-walled sheets   | 5DB       | •                       | •                       | •                       | •                       |
| Rear side trim panel in passenger/load compartment made of plywood, extending up to the roof frame (Not Available in combination with 5CE - Interior Roof Lining) | 5DU       | \$1,400                 | \$1,400                 | \$1,400                 | \$1,400                 |
| Rear side trim panel in load compartment made of plastic, extending up to the roof frame. (Not Available in combination with 5CE - Interior Roof Lining)          | 5DN       | \$850                   | \$850                   | \$850                   | \$850                   |
| Without rear side trim panel passenger load compartment   | 5DA       | NCO                     | NCO                     | NCO                     | NCO                     |
| Lashing rings for load restraint  | 6B1       | •                       | •                       | •                       | •                       |
| Side window in passenger/load compartment, front left and right, fixed  | 4DE & 4EE | \$720                   | \$720                   | \$720                   | \$720                   |
| Side window in passenger/load compartment, front left and right, sliding  | 4DM & 4EM | \$1,440                 | \$1,440                 | \$1,440                 | \$1,440                 |
| 2 Standard interior lights in passenger / load compartment  | 9CC       | •                       | •                       | •                       | •                       |
| Load compartment lighting: 4 LED spots  | 9CW       | \$400                   | \$400                   | \$400                   | \$400                   |



| Seat & Upholstery   |           | Crafter 35<br>103kW MWB | Crafter 35<br>103kW LWB | Crafter 35<br>130kW MWB | Crafter 35<br>130kW LWB |
|---|-----------|-------------------------|-------------------------|-------------------------|-------------------------|
| Comfort seat "Plus" for driver (Backrest adjustment, Longitudinal adjustment, 4 – track electrical lumbar support, 2x armrests, seat cushion for adjustment, height adjustment) | 3SF       | •                       | •                       | •                       | •                       |
| Comfort seat "Plus" for passenger   | 3TF       | NCO                     | NCO                     | NCO                     | NCO                     |
| 2-seater front passenger bench seat with storage compartment  | 3TS       | •                       | •                       | •                       | •                       |
| Swivel seat for driver and passenger (forces no partition)  | 3SD & 3TD | \$650                   | \$650                   | \$650                   | \$650                   |
| Heated front seats  | 4A3       | \$600                   | \$600                   | \$600                   | \$600                   |
| Seat trim covers in fabric "Austin"   | NOL       | •                       | •                       | •                       | •                       |



| Multimedia  |     | Crafter 35<br>103kW MWB | Crafter 35<br>103kW LWB | Crafter 35<br>130kW MWB | Crafter 35<br>130kW LWB |
|---|-----|-------------------------|-------------------------|-------------------------|-------------------------|
| Radio "Composition" 10.4" Colour Touch Screen with 4 speakers         | Z65 | •                       | •                       | •                       | •                       |
| 2X Type-C USB Ports   | U9E | •                       | •                       | •                       | •                       |
| Wired & Wireless App-Connect  | 9WJ | •                       | •                       | •                       | •                       |
| Mobile phone storage w. inductive charging & connection via Bluetooth | 9ZV | •                       | •                       | •                       | •                       |



| Wheels                             |     | Crafter 35<br>103kW MWB  | Crafter 35<br>103kW LWB  | Crafter 35<br>130kW MWB  | Crafter 35<br>130kW LWB  |
|------------------------------------|-----|--------------------------|--------------------------|--------------------------|--------------------------|
| Standard Wheels                    |     | 16" Steel Wheels, Silver |
| Tire Size                          | F85 | 205/75 R16               | 205/75 R16               | 205/75 R16               | 205/75 R16               |
| Image                              |     |                          |                          |                          |                          |
| 17" Lismore Alloys                 | PR7 | \$3,400                  | \$3,400                  | \$3,400                  | 3400                     |
| Spare Steel Wheel, Tool Kit & Jack | ZR8 | •                        | •                        | •                        | •                        |



| Exterior Colours       |   |      | Crafter 35<br>103kW MWB | Crafter 35<br>103kW LWB | Crafter 35<br>130kW MWB | Crafter 35<br>130kW LWB |
|------------------------|---|------|-------------------------|-------------------------|-------------------------|-------------------------|
| Candy White            |   | B4B4 | •                       | •                       | •                       | •                       |
| Cherry Red             |   | 4B4B | •                       | •                       | •                       | •                       |
| Deep Black Pearlescent |   | 2T2T | \$3,200                 | \$3,200                 | \$3,200                 | \$3,200                 |
| Deep Ocean Blue        |   | OPOP | •                       | •                       | •                       | •                       |
| Indium Grey Metallic   | _ | X3X3 | \$3,200                 | \$3,200                 | \$3,200                 | \$3,200                 |
| Luminous Orange        |   | E3E3 | •                       | •                       | •                       | •                       |
| Ascot Grey             | _ | 6U6U | •                       | •                       | •                       | •                       |
| Oyster Silver Metallic |   | F0F0 | \$3,200                 | \$3,200                 | \$3,200                 | \$3,200                 |



| Conversion Base Options - Minibus  |         | Crafter 35<br>103kW MWB | Crafter 35<br>103kW LWB | Crafter 35<br>130kW MWB | Crafter 35<br>130kW LWB |
|--|---------|-------------------------|-------------------------|-------------------------|-------------------------|
| Minibus Package Consists of the Following  | MINIBUS | \$7,500                 | \$7,500                 | \$7,500                 | \$7,500                 |
| Air-Conditioning with 2nd Evaporator & 2nd Heater Core   | 6AD     | •                       | •                       | •                       | •                       |
| Comfort seat "Plus" for passenger  | 3TF     | •                       | •                       | •                       | •                       |
| Window Package   | ZFP     | •                       | •                       | •                       | •                       |
| Cargo area partition – removal of partition (Forces: Child safety lock in load compartment, Without grab handle on B-pillar in load/passenger compartment) | ZTO     | •                       | •                       | •                       | •                       |
| Interior Roof Lining (forces dual sliding doors)   | 5CE     | •                       | •                       | •                       | •                       |
| Load compartment lighting: 4 LED spots   | 9CW     | •                       | •                       | •                       | •                       |
| Without lashing rings  | 6B0     | •                       | •                       | •                       | •                       |
| Overhead storage compartment and reading light   | QE1     | •                       | •                       | •                       | •                       |
| Hinges for rear wing doors   | 5V3     | •                       | •                       | •                       | •                       |



| Conversion Base Options - Camper / Overlander  |           | Crafter 35<br>103kW MWB | Crafter 35<br>103kW LWB | Crafter 35<br>130kW MWB | Crafter 35<br>130kW LWB |
|--|-----------|-------------------------|-------------------------|-------------------------|-------------------------|
| Increase GVM to 3880kg (1UV) / 4000kg (1UD)  | 1UV / 1UD | -                       | -                       | \$5,000                 | \$6,000                 |
| Heavy-duty suspension system and shock absorption, heavy-duty stabilizers  | 2MG       | \$750                   | \$750                   | \$750                   | \$750                   |
| Swivel Seat - Driver & Passenger   | 3SD & 3TD | \$650                   | \$650                   | \$650                   | \$650                   |
| Seat Heater - Driver & Passenger   | 4A3       | \$600                   | \$600                   | \$600                   | \$600                   |
| Side & Curtain Airbags   | 4X3       | \$2,200                 | \$2,200                 | \$2,200                 | \$2,200                 |
| Sliding Window in Passenger Comp Front Right / Left  | 4EM & 4DM | \$1,440                 | \$1,440                 | \$1,440                 | \$1,440                 |
| Without Sliding Door RHS   | 5R0       | NCO                     | NCO                     | NCO                     | NCO                     |
| 2nd Heater & 2nd Evaporator  | 6AD       | \$3,500                 | \$3,500                 | \$3,500                 | \$3,500                 |
| LED Headlamps & LED Daytime Running Lights   | 8IT       | \$2,400                 | \$2,400                 | \$2,400                 | \$2,400                 |
| Front Fog Lights with Cornering Function   | 8WH       | \$600                   | \$600                   | \$600                   | \$600                   |
| 2nd AMG Batter wit cutoff relay and monitoring (Forces IS2)  | 8FE       | \$1,000                 | \$1,000                 | \$1,000                 | \$1,000                 |
| Function control module (Forced with 8FE or 1Y4)   | IS2       | \$1,200                 | \$1,200                 | \$1,200                 | \$1,200                 |
| Hill Start Assist, Descent Control   | UG5       | -                       | -                       | \$180                   | \$180                   |
| Diff Lock (Forces IS2)   | 1Y4       | -                       | -                       | \$1,500                 | \$1,500                 |
| Advanced Assist Package - inc. Addaptive Cruise Control w. stop and go,<br>Travel assist semi-automated driving assistance w. lane keeping | PVH       | \$2,500                 | \$2,500                 | \$2,500                 | \$2,500                 |
| Acoustic warning when reverse gear is engaged, de-activatable  | IL2       | \$600                   | \$600                   | \$600                   | \$600                   |



| Conversion Base Options - Moving Van  |           | Crafter 35<br>103kW MWB | Crafter 35<br>103kW LWB | Crafter 35<br>130kW MWB | Crafter 35<br>130kW LWB |
|---|-----------|-------------------------|-------------------------|-------------------------|-------------------------|
| Increase GVM to 3880kg (1UV) / 4000kg (1UD)   | 1UV / 1UD | -                       | -                       | \$5,000                 | \$6,000                 |
| Heavy-duty suspension system and shock absorption, heavy-duty stabilizers   | 2MG       | \$750                   | \$750                   | \$750                   | \$750                   |
| Super High Roof (In White only)   | ZD3       | -                       | \$5,000                 | -                       | \$5,000                 |
| 2X 12V Outlets - C&D Pillars  | 7B3       | \$150                   | \$150                   | \$150                   | \$150                   |
| Load compartment lighting: 4 LED spots  | 9CW       | \$400                   | \$400                   | \$400                   | \$400                   |
| Wood Floor & Luggage Compartment Side Trim  | 5BU       | \$2,300                 | \$2,300                 | \$2,300                 | \$2,300                 |
| Rear side trim panel in passenger/load compartment made of plywood,<br>extending up to the roof frame (Not Available in combination with 5CE -<br>Interior Roof Lining) | 5DU       | \$1,400                 | \$1,400                 | \$1,400                 | \$1,400                 |
| Lashing Rails on Load Compartment Walls and Partition   | 6L2       | \$900                   | \$900                   | \$900                   | \$900                   |
| Without Rear Window   | 4HA       | NCO                     | NCO                     | NCO                     | NCO                     |
| Rear Step - Full Width (Forces removal of 1D7 - Trailer Prep)   | QT4       | \$360                   | \$360                   | \$360                   | \$360                   |
| Warning For Reverse   | IL2       | \$600                   | \$600                   | \$600                   | \$600                   |
| Seat trim in Marathon - Robust Seat Trimming  | N1C       | NCO                     | NCO                     | NCO                     | NCO                     |